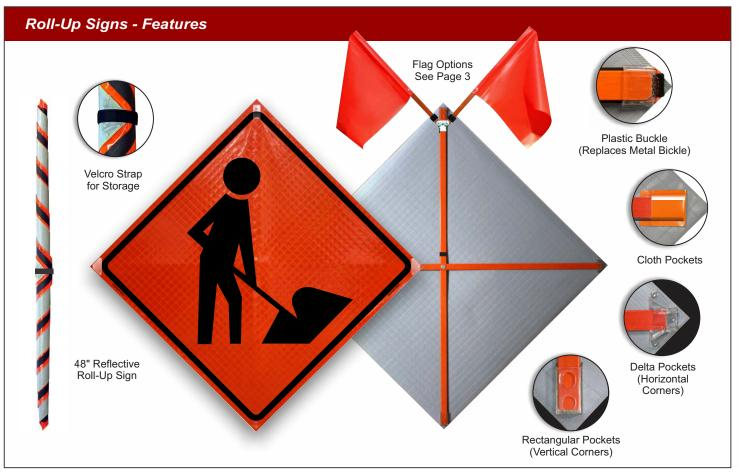
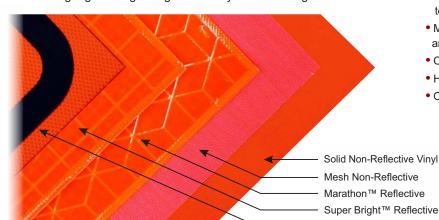
FACT SHEET





Materials and Specifications

Available in a variety of materials and sizes, roll-up signs offer full size signage in a lightweight and easy to store design.



- All roll-up stands are MUTCD and NCHRP-350 compliant.
- Fiberglass ribs, or cross bracing, feature a protective veil to prevent blooming and painful splinters.
- Many standard legends available, see page 2. Custom legends are available on request.
- Corner pockets are made of tough polycarbonate for durability.
- Hook and loop strap for storage.
- Overlays for changeable message signs are also available.



Other reflective Super Bright™ sign colors: Yellow, White, Pink



www.dicketool.com



Illinois - 1201 Warren Avenue - Downers Grove, IL 60515 - Ph: 630.969.0050 - Fax: 630.969.3973 Oregon - 1845 Anunsen Street, N.E. - Salem, OR 97301 - Ph: 800.333.5641 - Fax: 503.364.0340

Diamond Grade™ Refl.

FACT SHEET



Current Screen List

Sign legends may be printed on any reflective or non-reflective material. Most legends may be equipped with velcro strips to allow the use of overlays. Custom legends and stenciling on the backs of signs are also available for an additional fee.

Abrupt Edge Accident Ahead

Be Prepared To Stop (W3-4)

Begin Work Zone

Bike Lane Closed Ahead

Bike Symbol Share The Road

Bikes on Roadway

Border Only

Bridge Work Ahead

Brush Cutter Ahead

Bump (W8-1)

Bump Ahead

Caution Log Trucks

Center Lane Closed Ahead (W20-5C)

Construction Ahead

Danger Overhead Power Lines

Detour with Velcro

Detour Ahead (W20-2)

Dip (W8-2)

Do Not Pass (R4-1)

Emergency Scene Ahead Emergency Truck Repair Ahead

End Road Work (G20-2)

End Utility Work End Work Zone

Exit - W/ Arrow

Fire Activity Ahead

Flagger Ahead (W20-7)

Flagger Symbol (W20-7A)

Flagger Paddle Symbol - short staff

Flagger Paddle Symbol - long staff

Fresh Oil (W21-2)

Grooved Pavement (W8-15)

Guardrail Damage Ahead

High Water

Incident Ahead

Keep Left with Arrow Symbol (R4-8A)

Keep Right with Arrow Symbol (R4-7A)

Lane Closed (C30)

Lane Closed Ahead

Left Lane Closed

Left Lane Closed Ahead (W20-5L)

Litter Crew Ahead

Log Trucks Entering Highway

Loose Gravel (W8-7)

Men Working
Men Working Ahead

Merge Left

Merge Right

Merge Symbol Left (W4-1L)

Merge Symbol Right (W4-1R)

Motorcycles Use Extreme Caution

Mowing Ahead

Narrow Lane (C12) New Traffic Pattern Ahead (W23-2)

No Right Turn (Text)

No Right Turn Symbol (R3-1)

No Left Turn (Text) No Left Turn Symbol (R3-2)

One Lane Ahead

One Lane Road Ahead (W20-4)

Pipeline Construction Ahead

Pipeline Crossing Ahead

Prescribed Burn Ahead

Prescribed Burn Ahead Do Not Report

Ramp Closed

Ramp Closed Ahead

Ramp Closed Kit with overlays

Ramp Work Ahead

Reduced Speed Ahead (R2-5)

Reduce Speed Ahead Symbol (W3-5)

Reverse Curve Arrow symbol-Left (W1-4L)

Reverse Curve Arrow symbol-Right (W1-4R)

Right Lane Closed

Right Lane Closed Ahead (W20-5R)

Right Two Lanes Closed Ahead (W20-5A)

2 Right Lanes Closed Ahead (C20)

Right Shoulder Closed (W21-5A)
Right Shoulder Closed Ahead (W21-5B)

Road Closed (R11-2) Road Closed Ahead (W20-3)

Road Closed to Thru Traffic (R11-4) Road Machinery Ahead (W21-3)

Road Work Ahead (W20-1)

Rough Road (W8-8)

Rumble Strips

Rumble Strips Ahead

Shoulder Closed

Shoulder Closed Ahead

Shoulder Drop Off Symbol (W8-17)

Shoulder Work (W21-5)

Shoulder Work Ahead

Sidewalk Closed

Signal Work Ahead

Single Lane Ahead (W20-6)

Slow

Smoke Limited Visibility

Special Event Ahead

Speed Limit XX (R2-1)

Speed Reduction Ahead Symbol (W3-5)

Steel Plate Ahead (W8-24)

Stop Ahead Symbol (arrow) (W3-1)

Stop for Pedestrians (R1-6A)

Stop Sign Symbol (octagon) (R1-1)

Survey Crew (W21-6)

Survey Crew Ahead

Timber Falling

Transition Right Symbol (W4-2L)

Transition Left Symbol (W4-2R)

Transition Symbol (Double)

Tree Work Ahead

Truck Crossing (W8-6)

Trucks Entering and Leaving Highway

Trucks Entering Highway

Trucks Entering Roadway

Trucks Entering Exiting

Uneven Lanes (W8-11)

Utility Work Ahead (W21-7) Water Over Road (W14-7)

Work Area Ahead

Work Zone Begins

Worker Symbol (W21-1A) Workers Ahead

Wreck Ahead

Yield Ahead Symbol (arrow) (W3-2)

Yield Symbol (R1-2)

Yield for Pedestrians (R1-6) Yield To Oncoming Traffic





Standard overlays attach to signs with velcro. Many other messages available on request.



DICKE Safety Products

www.dicketool.com

Illinois - 1201 Warren Avenue - Downers Grove, IL 60515 - Ph: 630.969.0050 - Fax: 630.969.3973 Oregon - 1845 Anunsen Street, N.E. - Salem, OR 97301 - Ph: 800.333.5641 - Fax: 503.364.0340


FACT SHEET



Permanently Attached Flag Systems



This permanently attached folding flag system insures that flags will always be handy and ready to deploy. Rotate flags from their storage position to the display position for use, reverse to store sign. Flags are 18" x 18" blaze orange vinyl coated nylon on 1" wide fiberglass staffs. FFS-12 has 2 flags, FFS-13 has 3 flags.



Designed to allow permanently mounted warning flags to be quickly locked in place, flags deploy by rotating into the display position and sliding the clip down.

Reverse for storage. Flags are 18" x 18" blaze orange vinyl coated nylon on 1" wide fiberglass staffs. FFS-22 has 2 flags, FFS-23 has 3 flags.

Flag Holders for Detachable Flags With Round Staffs









These flagholders are made of zinc plated steel and are designed for use with flags that have a 3/4" round staff. See page 33.

- 1 FHRU Has a front and back plate that clamp together with four nuts and screws allowing the flagholder to be attached to the vertical rib of a roll-up sign without drilling a hole through the rib. Displays three flags.
- 2 RL-FH3 Has a channel shaped plate and a single hole allowing it to be attached to the vertical rib of a roll-up sign with a single nut and bolt, a 1/4" hole in the vertical rib is required. Displays three flags.
- 3 FH3010 This is flagholder comes installed on our full size sign stands, such as the TF18, and may be attached with screws to replace damaged units or added to rigid signs, barricades, or posts. Displays three flags.
- 4 FH-STABLOCK Designed for use with the Fold and Roll™ sign system, this flagholder sockets into the 1" square vertical tube and locks in place with a spring button. Displays two flags.



DICKE Safety Products

www.dicketool.com

Illinois - 1201 Warren Avenue - Downers Grove, IL 60515 - Ph: 630.969.0050 - Fax: 630.969.3973 Oregon - 1845 Anunsen Street, N.E. - Salem, OR 97301 - Ph: 800.333.5641 - Fax: 503.364.0340

FACT SHEET





New & improved strength! Plastic Buckle Pockets are made of tough polycarbonate material and are attached to the sign with elastic which keeps constant tension on the sign in hot and cold weather.



At 3/4" deep, the Delta Pocket is designed to be easier to deploy than conventional pockets. Made of tough polycarbonate, it features increased strength and the smallest storage diameter in the industry.



Featuring a full depth design, rectangular pockets are typically used at the top and bottom of the sign. Made of tough polycarbonate, they will fit all pocket style sign holders.



The cloth pocket is sewn to the sign face and is made from nylon reinforced vinyl. Cloth pockets are easy to use and allow for the smallest rolled up storage diameter.



DualClamp features openings for 1" and 1-1/4" square masts.



UniClamp allows the sign to be affixed to various size square and round masts.



Roll-Up Bracket (RUB3315) allows the sign to be mounted to the vertical mast on full size stands.

Mast Clamp Options for Roll-Up Signs



Standard Overlays

Most signs may have velcro added to specific words that allows for multiple messages to be displayed using a single roll-up sign. Overlays are made from the same material as the sign and come with velcro strips on the back. Snap attachment is also available on request.

Dual Transition Symbol Sign Overlays



Removable Overlay (least expensive)



Permanent "Page Over" Overlay (eliminates the risk of lost overlays)

Overlay Options (Changeable Message) Options for Roll-Up Signs



DICKE Safety Products

www.dicketool.com

Illinois - 1201 Warren Avenue - Downers Grove, IL 60515 - Ph: 630.969.0050 - Fax: 630.969.3973 Oregon - 1845 Anunsen Street, N.E. - Salem, OR 97301 - Ph: 800.333.5641 - Fax: 503.364.0340